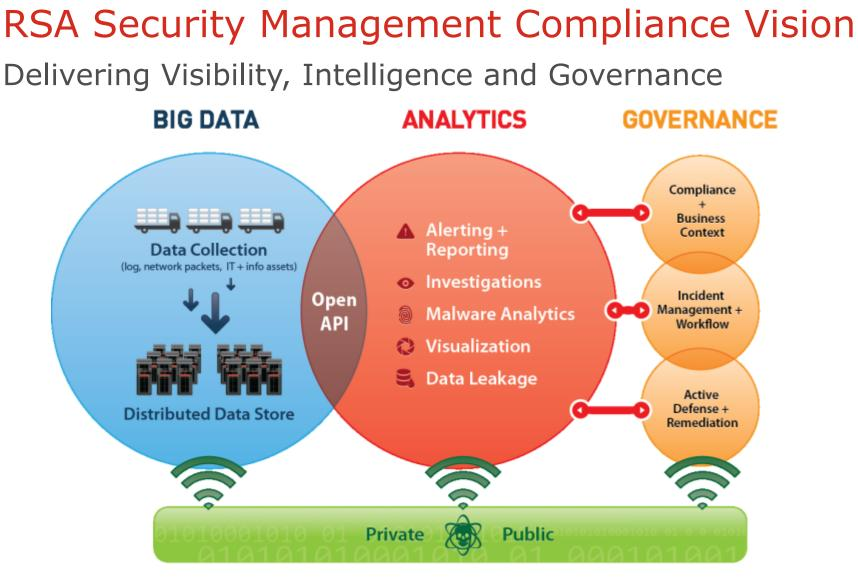


Bernard Montel Directeur Technique RSA



THREAT INTELLIGENCE





Traditional Security Is Not Working



Sunday	Monday	Tuesday	Wednesday	Thursday	Friday	Saturday
		1	2	3	4	5
6	7	8	9	10	11	12
13	14	15	16	17	18	19
20	21	22	23	24	25	26
27	28	29	30			

99% of breaches led to compromise within "days" or less with 85% leading to data exfiltration in the same time

Source: Verizon 2012 Data Breach Investigations Report

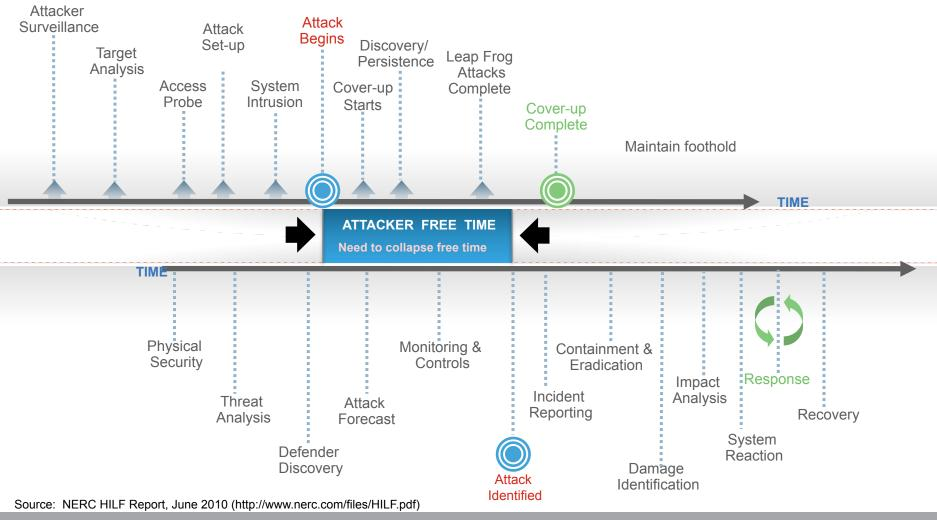
85% of breaches took "weeks" or more to discover



© Copyright 2012 EMC Corporation. All rights reserved.

3

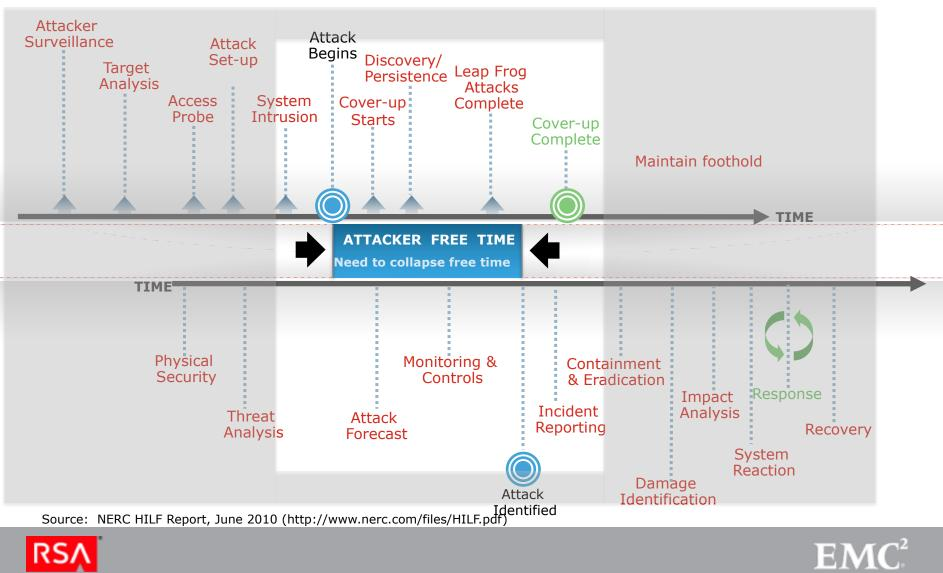
Reducing Attacker Free Time





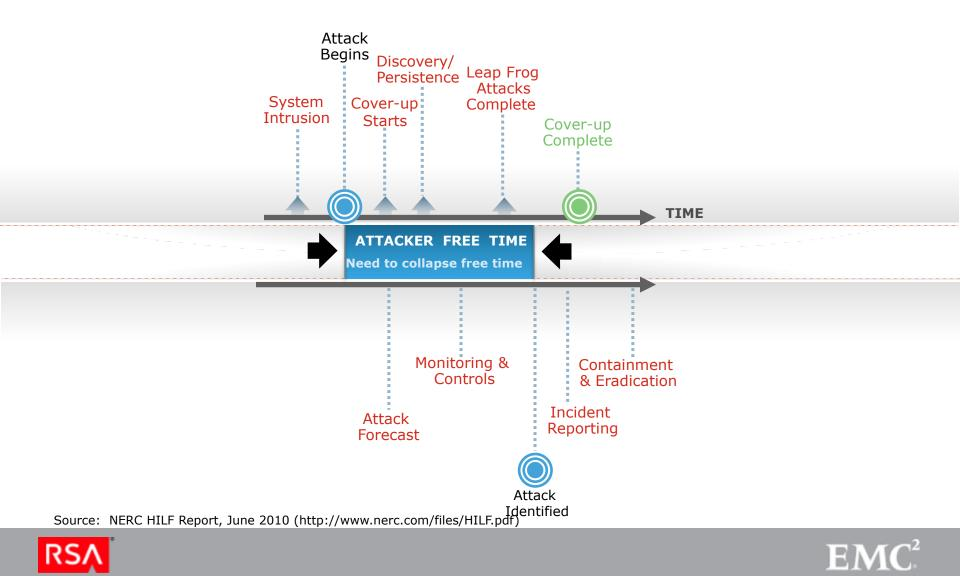
EMC²

Reducing Attacker Free Time





Reducing Attacker Free Time





Security Is Becoming A Big Data Problem

- More determined adversary means more data needed to identify attacks
- More complex IT environment means even simple attacks can hide in plain sight
- Security professionals are struggling to keep up¹
 - 40% of all survey respondents are overwhelmed with the security data they already collect
 - 35% have insufficient time or expertise to analyze what they collect

1 EMA, The Rise of Data-Driven Security, Crawford, Aug 2012 Sample Size = 200





Today's Security Requirements

Big Data Infrastructure

"Need a fast and scalable infrastructure to conduct short term and long term analysis"



Comprehensive Visibility

"See everything happening in my environment and normalize it"



High Powered Analytics

"Give me the speed and smarts to discover and investigate potential threats in near real time"



Integrated Intelligence

"Help me understand what to look for and what others have discovered"



EMC



What is RSA Security Analytics?

A menhana 🤉 🔤 🖓		Configure Live Conner	dien	Add a Device	investigate a Device			All mark	Tare Concernation	
Concertar P		13								
		Disease Live Resour	on 1	🔊	Lange Lee Subscriptions	01 10	-230 -6312 Am 194	949-020 949-020 949-020	Conservator Log Decoder Broker	
B: Porter SA 2013 Intervary 25 - 5 Or Squarker and Francisco	and 1 BOLIETER NOW	Liner My (2014		en la restructure			4141 -/162 -/12	specific specific specific	Boler Ceroentoler Ceroentoler	
Weicome to Live Real Threat intelligence		Live Subscriptions Hare Heines Dames Las	Type Decoder Text	Description	e e Disease present etc. Internation	Admin Der	A. Manage			-
Live Intel Peeds	ethen probables arrowed from their Remarks processing from the first the second s	pactur Provi pr Spectrum (M)	Decoler Neel Decoler Neel		e constituto de gabar resul		4312 4ar 164 441	Antonio pag-ATU species 168 sam 110	Type Log Decoder Deder Reder	
Threat Management	ethel probable around the risk. Hensage your making towar back is well interface to automate your signal assertioned probable.	Tables (* 14) Sk Headers Marije of Sphere	Deceler feed		Hy associated with mathema associate as associated have exemutioners. If with proceediments	12	-10	urentia urteau urteau	Crommer Crommer Inder	
Custore Actions		Advantation for	Counter Res.	Server and collectors	and these cases I arrestors in the		-004	ang silit	Conservator	

- Unified platform for:
 - Security monitoring
 - Incident investigations
 - Compliance reporting
- Brings together SIEM, Network Security Monitoring, Big Data Management & Analytics
- RSA Security Analytics is a new approach to combating advanced threats



RSA Security Analytics: Changing The Security Management Status Quo

Unified platform for security monitoring, incident investigations and compliance reporting

SIEM Compliance Re Device XML Log Parsing

RSA Security

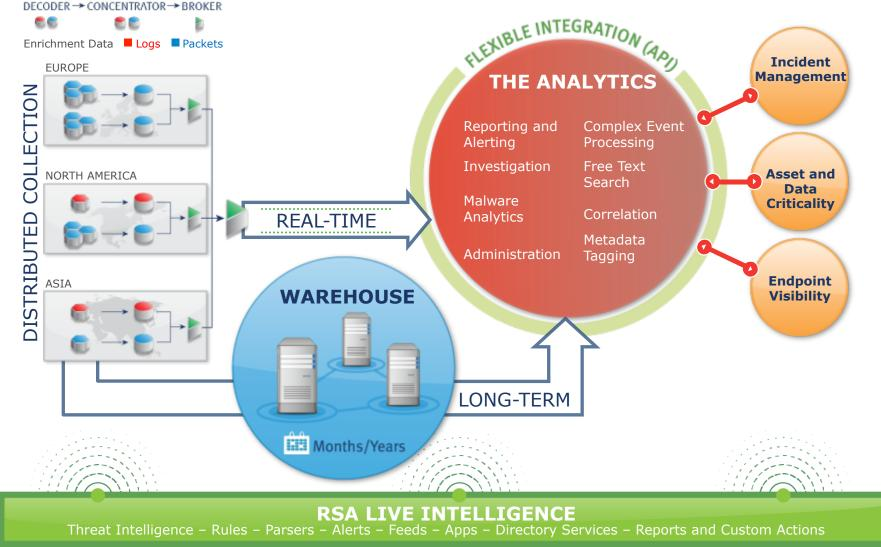
Analytics Fast & Powerful Analytics Logs & Packets Intel, Business & IT Context Analytics Warehouse etwork curity itoring ered Analytics Infrastructure ted Intelligence

SEE DATA YOU DIDN'T SEE BEFORE, UNDERSTAND DATA YOU DIDN'T EVEN CONSIDER BEFORE





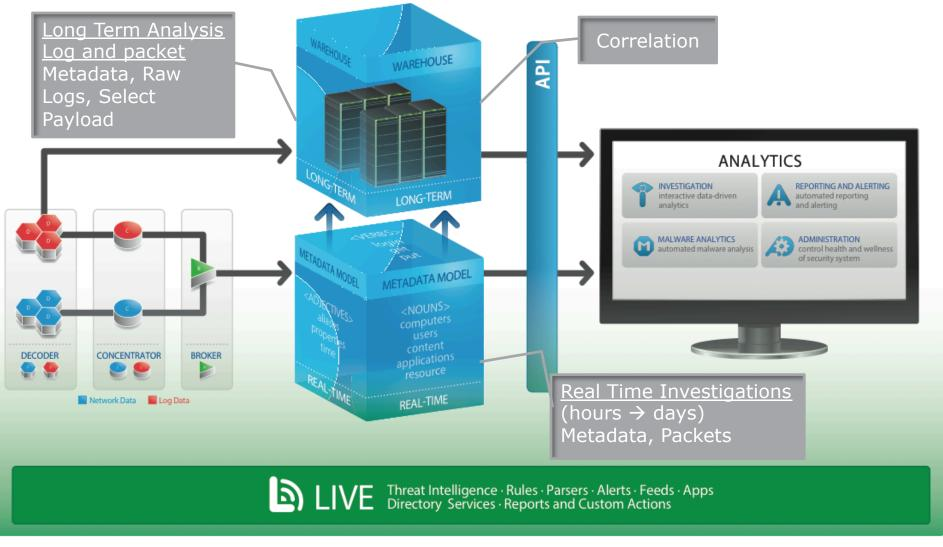
Security Analytics Architecture





 $|\mathbf{EMC}^2|$

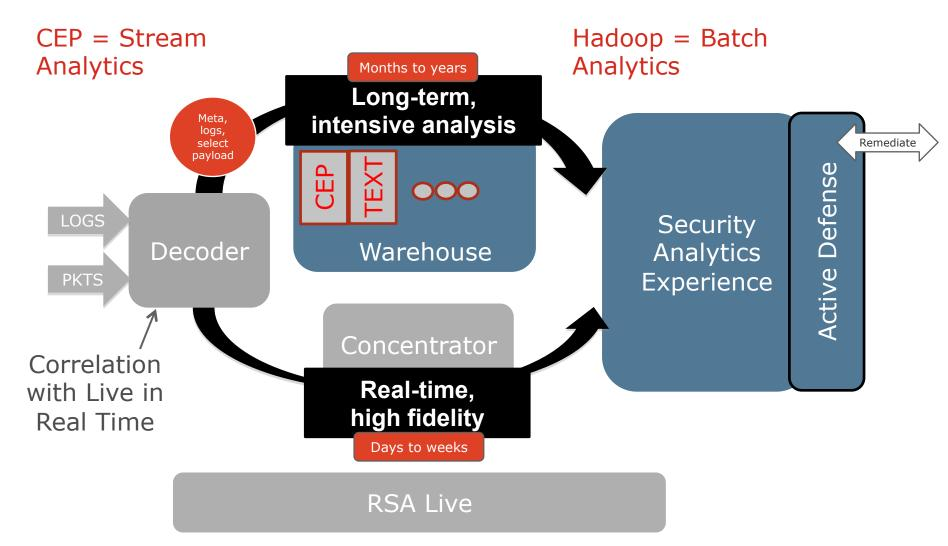
RSA Security Analytics Architecture







Security Analytics Topology





EMC²

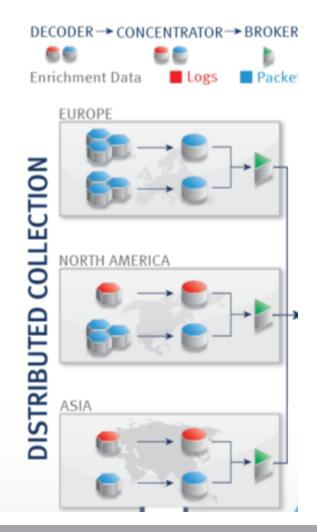
What Makes Security Analytics Different?

- Big Data Infrastructure
 - Fast and scalable
 - Security data warehouse plus proven NetWitness infrastructure
- Comprehensive Visibility
 - See everything happening in an environment
 - Normalizes diverse data including logs, packets and intelligence
- High Powered Analytics
 - Speed and smarts to detect and investigate advanced threats
 - Provides short term and long term analytics plus compliance
 - Removes the hay versus digging for needles
- Integrated Intelligence
 - Operationalize intelligence by fusing it with your data
 - Understand what to look for and what others have found





Big Data Infrastructure



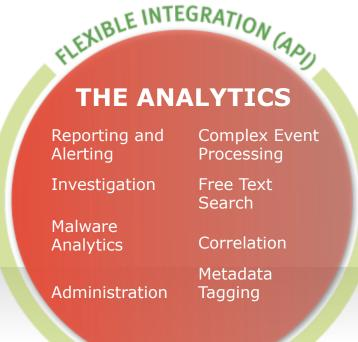
- Single platform for capturing and analyzing large amounts of network and log data
- Distributed, "scale-out" architecture
- Unique architecture to support both "speed" and "smarts" for threat analysis
- Security data warehouse for long term analytics & compliance
- Proven NetWitness infrastructure
- Session based, full reconstruction





High Powered Analytics

- Eliminates blind spots to achieve comprehensive visibility across the enterprise
- Real-time and "after-the-fact" investigations
- Uses the industry's most comprehensive and easily understandable analytical workbench
- Proven, patented analytics applies business context to security investigations
- Automates the generation of compliance reports and supports long term forensic analysis





The Security Analytics Warehouse



- Long Term Data Retention and Analysis
 - Security data focused warehouse
 - Packet & Log Metadata, Raw Logs, Select Payload
- Hadoop-based architecture for maximum scale and flexibility
- Complex Event Processing
- "Google-like" free text search
- Achieves requirements for compliance





Flexible Integration

- API flexibility allows RSA Security Analytics to form heart of security ecosystem
- Integrates with other security tools such as SIEM, IDS/IPS, firewalls, Splunk, DLP, etc.
- Integrate asset criticality and business context data from RSA Archer; data discover from RSA DLP
- Open interface for access and transformation of collected data

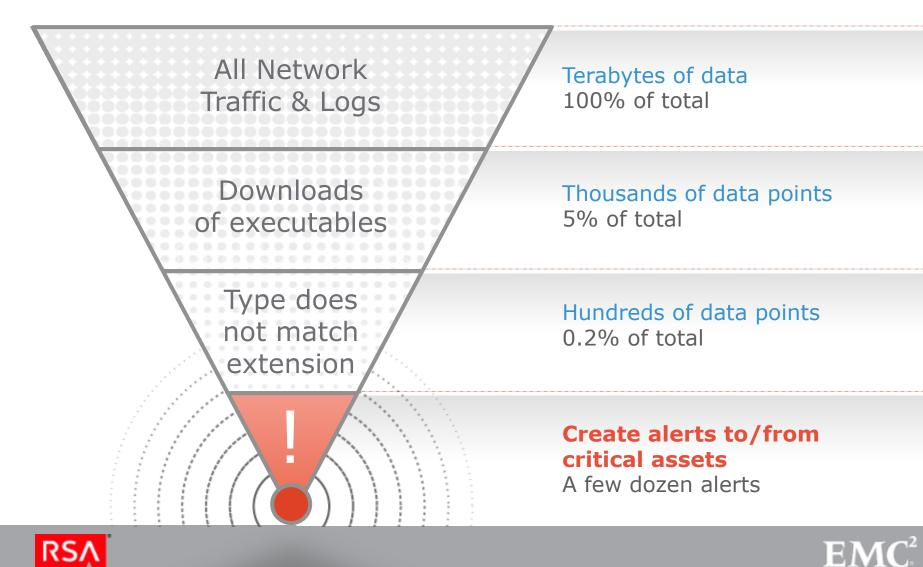
Asset Criticality



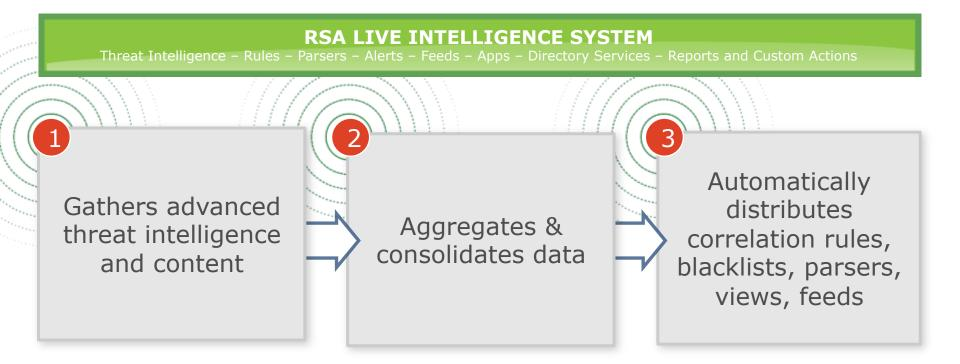




Reimagining Security Analysis: Removing Hay vs. Digging For Needles



Integrated Intelligence Know What To Look For



OPERATIONALIZE INTELLIGENCE:

Take advantage of what others have already found and apply against your current and historical data





RSA FirstWatch®

- RSA 's elite, highly trained global threat research & intelligence team
- Providing covert and strategic threat intelligence on advanced threats & actors
- Focused on threats unknown to the security community
 - Malicious code & content analysis
 - Threat research & ecosystem analysis
 - Profiling threat actors
- Research operationalized automatically via RSA Live







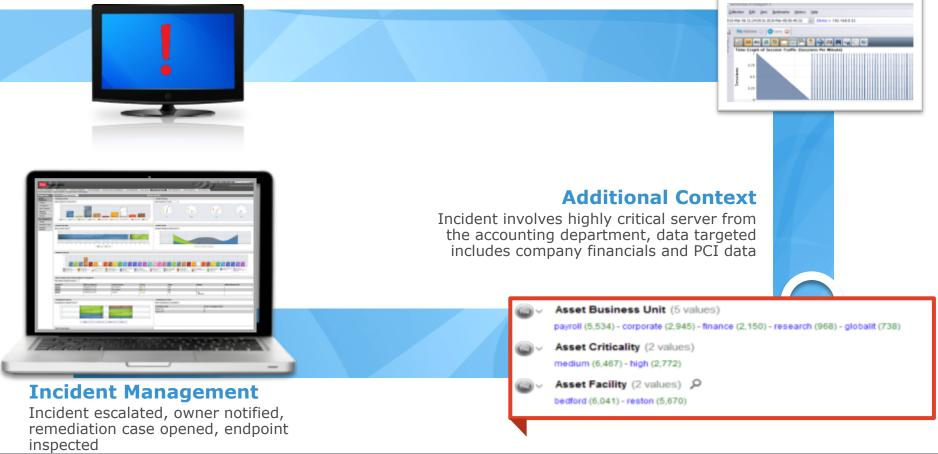
Days of Investigation Completed In Hours

ALERT!!... Multiple indicators to escalate a potential incident

Abnormal EXE structure, crafted HTTP header, RSA Live indicates traffic coming from known malicious actor

Session Recreated

Privilege escalation, attempted FTP upload of documents, Other similar traffic from targeted account, other traffic from IP address







EMC

Suspect Attack Scenario: Data Ex-filtration

ALERT!!... Suspect Network Traffic

IP Address shows multiple connections tunneled over non-standard port

Authorized User Logged in to AD

AD Logs drill-down show user logged in from suspect IP with authorized credentials







Only RSA Security Analytics Can Tell You The Impact Of The Attack

Attack Step	Traditional SIEM	RSA Security Analytics
Alert for access over non-standard port	No	Yes
Recreate activity of suspect IP address across environment	No	Yes
Show user activity across AD and VPN	Yes	Yes
Alert for different credentials used for AD and VP	Yes	Yes
Reconstruct exfiltrated data	No	Yes





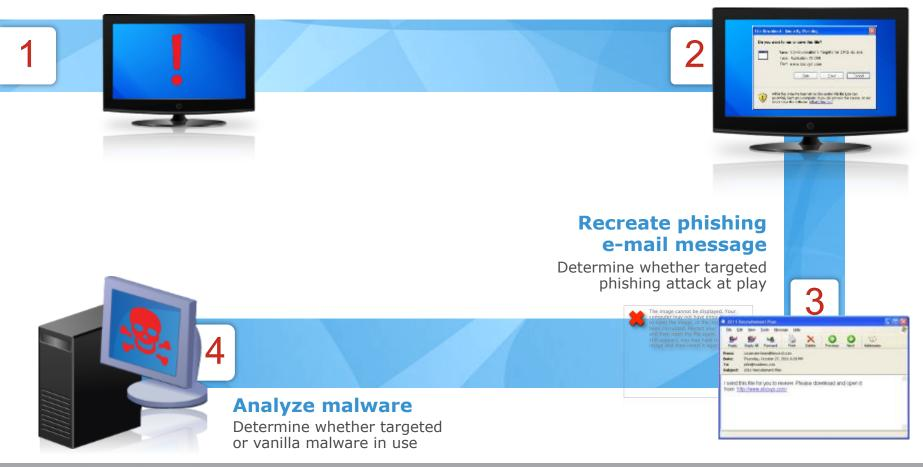
Investigation Scenario

Find compromised Server or Workstation acting as SPAM host

Multiple outbound SMTP connections from workstation. Multiple internet DNS connections from workstation

Find out how the workstation got infected

User clicked on the link and got infected by Trojan from drive-by download.





Only RSA Security Analytics Can Tell If This Is A Targeted Attack

Attack Step	Traditional SIEM	RSA Security Analytics
Alert for suspected SPAM host	Yes	Yes
Show all WWW requests where executable downloaded	No	Yes
Recreate email with suspect link	No	Yes
Analyze malware and incorporate community intelligence	No	Yes
Determine whether attack is part of a targeted campaign	No	Yes



Summary

- Traditional security is not working
- Security is becoming a Big Data problem
- RSA Security Analytics is a new approach to combating advanced threats
- RSA Security Analytics brings together traditional SIEM, Network Security Monitoring, Big Data Management & Analytics
- Key pillar to an intelligence-driven security strategy
 - Big Data Infrastructure
 - Comprehensive Visibility
 - High Powered Analytics
 - Integrated Intelligence







EMC²

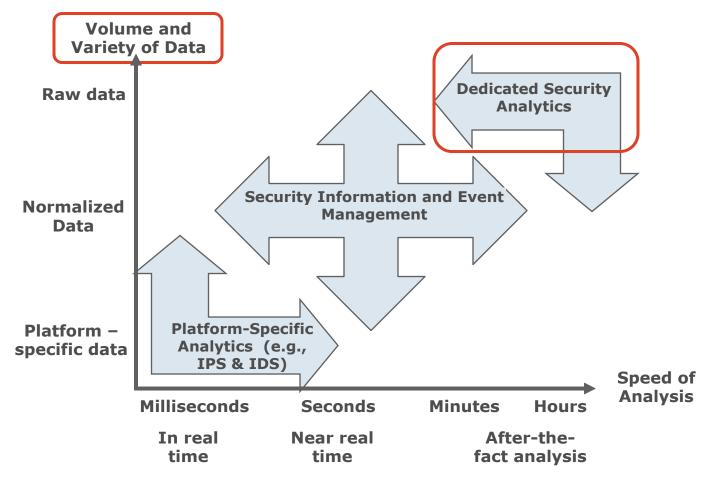
Appendix: Intros

Analyst Proof Points





SIEM Needs To Evolve Into Security Analytics

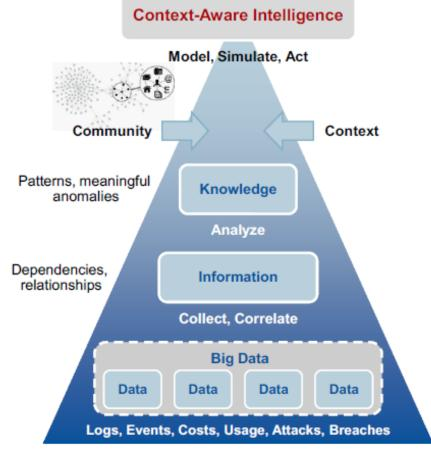


Gartner Gartner, Information Security is Becoming a Big Data Analytics Problem, Neil Macdonald, Mar. 23, 2012





Context-Aware Security Intelligence: Risk-Prioritized, Actionable Insight



Gartner

Source: Gartner (March 2012)

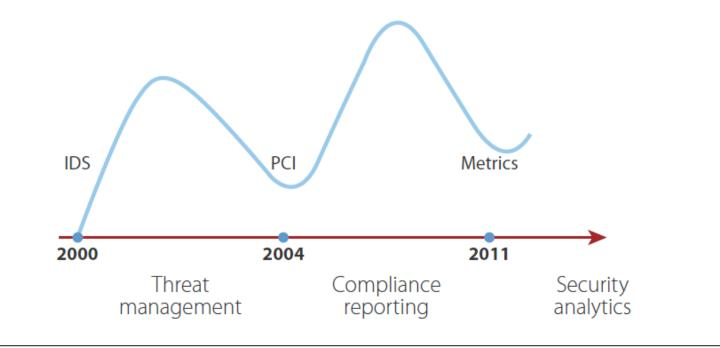
Gartner, Information Security is Becoming a Big Data Analytics Problem, Neil Macdonald, Mar. 23, 2012



EMC

SIEM Needs To Evolve

Figure 1 The Evolution Of SIM



61554

Source: Forrester Research, Inc.



Forrester, Dissect Data to Gain Actionable INTEL, Shey & Kindervag, August 9, 2012

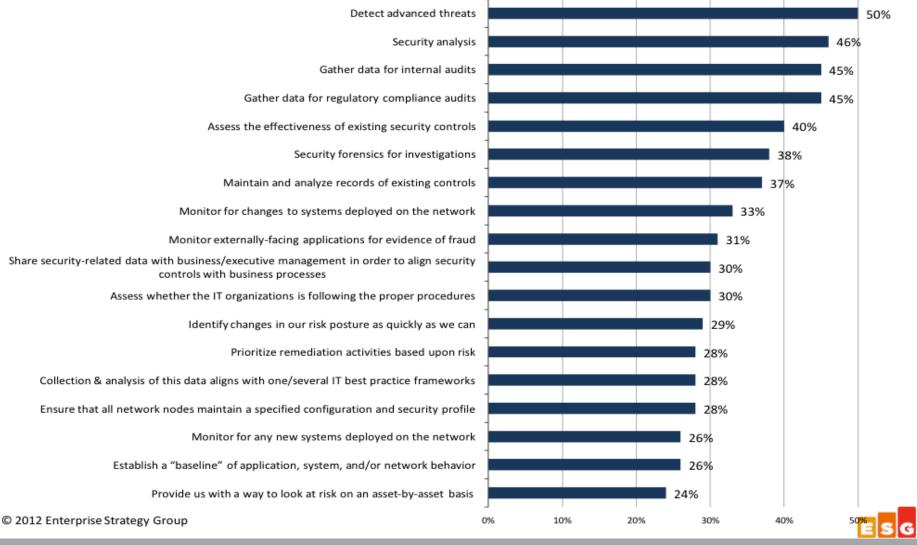


© Copyright 2012 EMC Corporation. All rights reserved.

EMC²

Drivers For Big Data Security Analysis

What are the biggest drivers for your organization to collect and analyze data as part of its security strategy? (Percent of respondents, N=257, multiple responses accepted)





© Copyright 2012 EMC Corporation. All rights reserved.

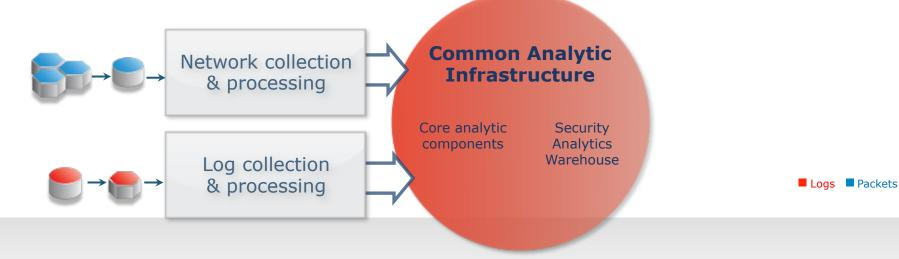
EN

Reployment Options





Security Analytics Deployment Choices



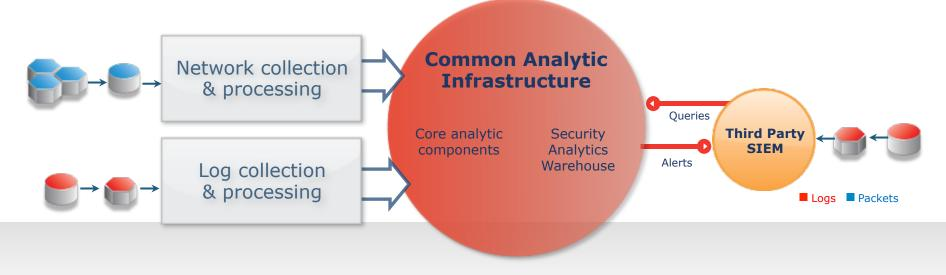
Customers can buy

- Log analysis, packet analysis or both
- Core components for short term analytics, warehouse for longer term & more intensive analytics, or both





Security Analytics & SIEM



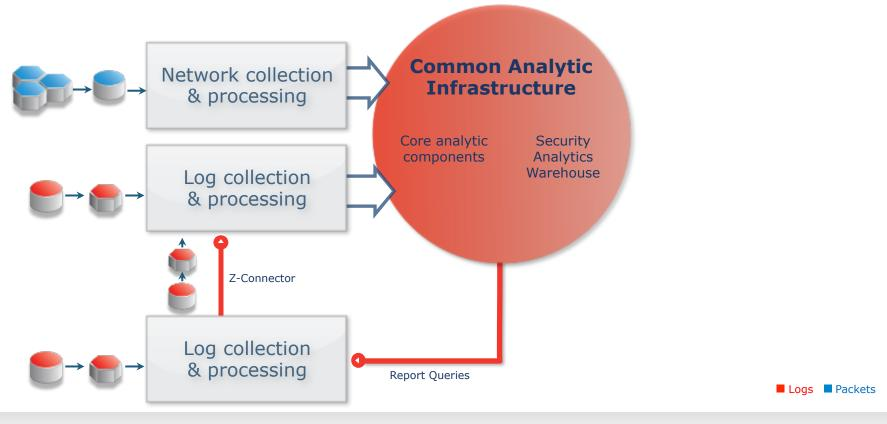
Security Analytics Integrates with SIEM

- Exports alerts as logs to SIEM
- Executes queries from SIEM (e.g. investigate this IP)
- Two separate interfaces no native correlation across logs and packet data
- No warehouse for complex analytics





Security Analytics & enVision



Transition allows for mixed mode deployment

- Logs can be forwarded to SA to take advantage of better performance and analytic firepower
- Capability to query enVision from within SA UI for legacy data





Technical Retails





Security Analytics Warehouse (SAW)

- SAW
 - Proper Data Warehouse
 - Security data focus
 - Hadoop-based
- Flexible access / analysis
 - Network metadata and Log data
- RSA SA reporting and full text search UI
 - Open interface for access and transformation of collected data
 PIG & HIVE
- Modular Scale
 - Single to hundreds to thousands of nodes
- Platform
 - Advanced security analytic tools (CEP)
 - Archive Log Compression
 - Resiliency and high availability



Security Analytics Warehouse (SAW)

- Ultra Performance for more powerful analytics
 - A cluster of 4S appliances
 - 1U Rackspace per node
 - Each node rated @ 20k EPS sustained collection
- High Capacity for archiving and less analytics
 - A cluster of 4S appliances with DACs
 - 4U Rackspace per node
 - 3 node cluster retains 6000 average EPS for 2 years
 - Each node rated to 20k EPS sustained collection






Security Analytics Preliminary Stats

- Processing
 - A single Log Decoder can process 30K EPS, with peak beyond 80K EPS, double other SIEM tools
 - 350 supported log sources
- Compression
 - SA Warehouse 9:1
 - 50% more than other SIEM tools
- Consumption
 - Security Analytics Warehouse (3 compute nodes) can consume at 500K EPS...and scale up
- Correlation
 - Security Analytics Warehouse Complex Event Processing (6 compute nodes) can correlate 4.5 Billion EPS ... and scale up
- Reporting
 - Queries that took hours now takes minutes



Security Analytics – Platform Options



- Various platform options to meet the specific needs and use cases of customers
 - Software-only versions of these platforms are available



Taking A Closer Look

Integrated Intelligence In Action: The VOHO Campaign





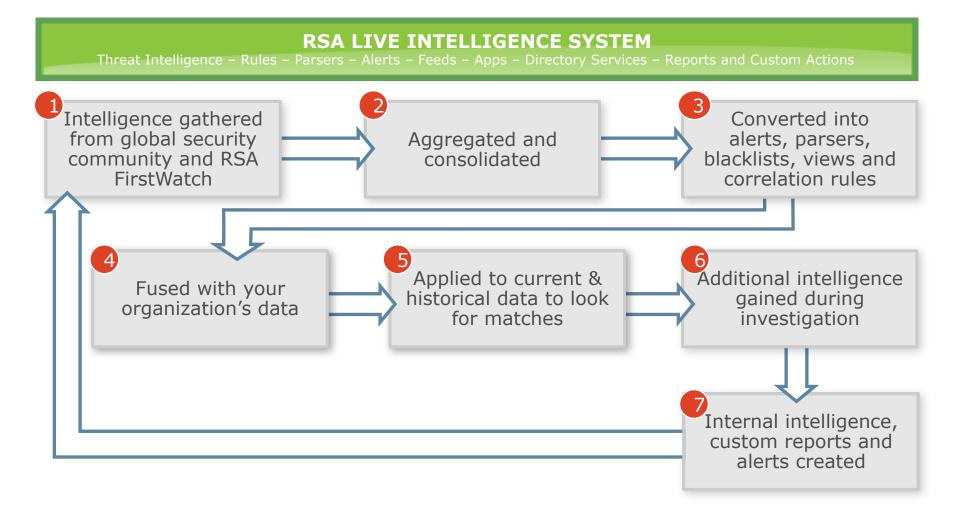
Benefits of Integrated Intelligence

- There is intelligence and there are the tools needed to make intelligence operational. RSA Security Analytics delivers both
- Operationalized intelligence is far greater than detached intelligence
- Analysts need to understand what to look for and take advantage of what others have found
- RSA Live integrated the best of global intelligence as well as proprietary research from RSA FirstWatch
- Compare intelligence with historical data to see if indicators of compromise were found
- Apply in real-time to defend against future attacks





The Lifecycle Of Intelligence Know What To Look For







What Is The VOHO Campaign?

- Discovered in July 2012 by RSA FirstWatch
 - Infrastructure was shared for multiple threat campaigns
 - Trojan payload via browser-based exploits to delivers exploits to website visitors
- At first glance appeared to be "garden variety" drive by attack
- However, victims seemed to be geographically clustered
- Further research by RSA First Watch team found campaign used brand new attack approach utilizing 'water holing' method
- Multistage Campaign: Redirection with a heavy dependency on JavaScript on two specific domains for majority of promulgation





VOHO Waterholing Attack Flow







VOHO Watering Hole Leveraged Industries and Regions

- Sample targeted websites (redacted)
 - hxxp://www.xxxxxxtrust.com
 - hxxp://xxxxxxcountymd.gov
 - hxxp://xxxxxcenter.org
 - hxxp:/xxxxxxpolitics.com
 - hxxp:// www.xxxxantennas.com
- Water Hole site (redacted)
 - hxxp://xxxxxxcurling.com





EMC

Malware Specifics

- Installed Variant of Gh0st RAT on compromised endpoint
 - Gh0st is a Remote Access Tool (RAT) allowing control of compromised endpoint
 - Typically masquerades as Symantec or MS update
 - Exploits zero day or known vulnerability
 - Microsoft XML Core Services CVE-2012-1889
 - Java Exploit CVE-2012-1723





How did RSA FirstWatch detect this?

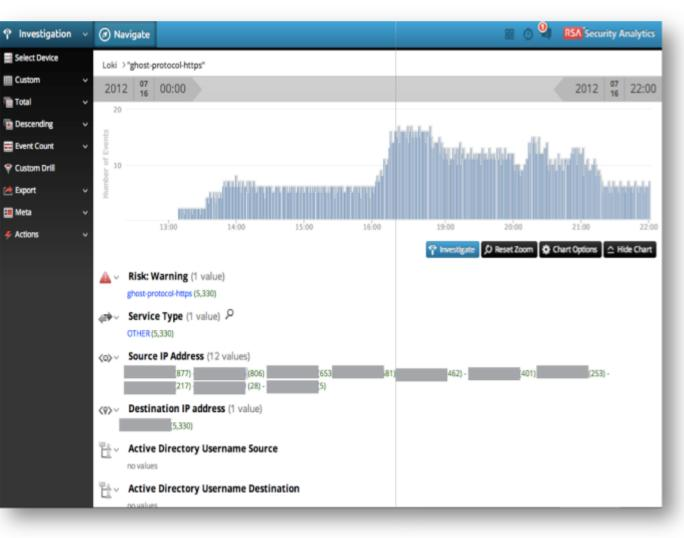
- Look for communication with blacklisted hosts
 - Known C2 sites
 - Known malware domains
- Look for suspect network traffic
 - "Gh0st" or "HTTPS" in first 5 packets of non-RFC compliant session
 - Use of web redirect using xKungFoo script
- Indicators are automatically distributed and regularly updated via RSA Live





Indicators Defined To Help Identify Attack

 Look for Command and Control (C2) IP addresses →
 Look for Control
 Channel IP addresses →
 Parser created







Intelligence Feeds Automatically Updated

- RSA FirstWatch feeds updated with VOHO related IP addresses and domains
- Users have the ability to choose which intelligence feeds to enable

Administration ~	Devices	i⊟ Tasks	🖵 Syste	em	RSA Secu	rity Analytics
👬 Change Device 🕮 Tho	r 🗦 🌞 Config	.				
General Files	Network Ru	les App	Rules	Correlation R	tules Fe	eds Parse
Parsers Configuration					Enable /	All Disable All
Name Tingerprint_zip			Config Value			
FIX						
∃ flame						
ForeignLanguage						
Form_Data_Elements						
⊞ FTP			V			
GeolP						
⊟ ghost_protocol						
risk.suspicious						
risk.warning						
GNUTELLA			V			
🖽 GTalk			\checkmark			
∃ H323						
HTML_Threat_Analysis						
🗄 htran			V			
						Apply



Intelligence Converted Into An Operationalized Format

- Indicators converted into 'Gh0st Protocol' parser
- Parser helps search for specific behavior within a feed
 - Removes hay to help find needles

s	Administration ~	Devices	≣ Tasks ♀ S	ystem					
#	Change Device 🖳 Ti	hor > 🌞 Config	~						
	General Files	Network Rul	les App Rules	Correlation Rules	Feeds	Parsers /			
-	Delete 👌 Upload								
	Name fingerprint_windows_ms	si_installer.flex							
	fingerprint_xml.flex								
	flame.flex								
	foreign_language.flex								
	formdata.flex								
⊠	ghost_protocol.flex								
	htran.flex								
	http-flex.flex								
	http_error_codes.flex								
	http_header.flex								
	http_sql_injection.flex								
	icap_http.flex								
	imap-flex.flex								
	irc.flex								
	javascript.flex								
	javascript_suspicious.flex								



EM

Examples Of Findings

- Parser fused with organizational data to find compromised hosts within their environment
- Lateral movement indicative of promulgation found via host based forensic analysis

🕈 Investigation 👻	@ Nat	vigate	🔐 💿 🍳 RSA Security Analytics
Select Device	Loki >		
Custom ~	2012	2 07 00:00 Custom	2012 07 22:00
Total V	40k		
Descending Vent Count	월 30k		
Custom Drill	10 20k		N
Export v	-Q		
E Meta	2 100		- Wester Warden M Barnes - plan half a bar have a bar have been been been been been been been be
ፉ Actions 🗸 🗸	0	0:00 02:00 04:00 06:00 08:00 10:00	12:00 14:00 16:00 18:00 20:00 22:00
		and the second	🖓 Investigate 💭 Reset Zoom 🔹 Chart Options 🗠 Hide Chart
	_	Risk: Warning (6 values) escalation multiple suspicious (44,105) - <u>ghost-protocol-https</u> (5,330) - href domain doesn't match displayed abnormal exe (1)	domain (80) - exe many dos header anomalies (7) - escalation - multiple blacklist feed hits (1) -
		Service Type (20 of 20+ values) OTHER (>100,000 - 78%) - DNS (>100,000 - 85%) - HTTP (>100,000 - 88%) - SSL (>100,000 - 88%) - NTP (58,62 - FTP (4,216) - SIP (646) - RTP (347) - SMTP (142) - AOL IM (102) - RIP (52) - VAHOO IM (49) - RDP (49) - NF5 (30	
	<0>~	Source IP Address (20 of 20+ values)	
	<9>~	Destination IP address (20 of 20+ values)	





Examples Of Findings

- Parser fused with organizational data to find compromised hosts within their environment
- Lateral movement indicative of promulgation found via host based forensic analysis

P Investigation ~	-	Navigate		0 🍳	RSA Security Analytics
Select Device		Loki > "ghost-protocol-https			
1 Previous Event	Ť	Time - Servic 2012-07-16 9:19am IP \ To	e Size Details CP\OTHER 101 <≥ 168.159.45.146 -> 58.64.155.59 🕶 2273 -> 80 View All Meta		
🔸 Next Event			CP\OTHER 101 <> 168.159.45.146 -> 58.64.155.59 <> 2270 -> 80 View All Meta		
			CP\OTHER 101 ◆> 168.159.45.146 -> 58.64.155.59 ●> 2266 -> 80 View All Meta CP\OTHER 101 ◆> 168.159.45.146 -> 58.64.155.59 ●> 2264 -> 80 View All Meta		
		14 4 Page 1 of 41	H C 20 items per page		Displaying 1 - 20 of 806
		Event Reconstruction			\$
		device Loki	🌃 Request & Response 🗸 📧 View Details 🗸 🗲 Actions 🗸 🚍 Open Event in New Tab		
		event ID 1020276576	risk.warning = "ghost-protocol-HTTPS" sourcefile = "c2.pcap"		
		event type network session	country.src = "United States" city.src =		
		10UFC8	latdec.src = 42.2966 longdec.src = -71.5352		
		destination	country.dst = "Hong Kong" latdec.dst = 22.25		
		service	longdec.dst = 114.1667 org.src =		
		0 first packet time 2012-07-16 13:19:21.867	org.dst = "NWT iDC Data Service" domain.src = asn.dst = 17444		
		last packet time 2012-07-16 13:19:21.894	threat.desc = "hongkong" threat.source = "netwitness"		
		packet size 1,016 bytes	threat.category = "informational" org.dst = "AS number for New World Telephone Ltd." threat_sategory = "cocorrch"		



ΕΛ

RSA Live Subscription Offering

CONTENT CLASSIFICATION	BASIC Open Source Threat Intelligence Advanced Threat Content	RSA Security	PREMIUM* A la Carte Fraud Intelligence & Financial Services Intelligence
Informer Threat / Security Reports	✓	✓	✓
Open Source Community Intelligence	✓	✓	\checkmark
Core Content for Common Protocols / C&C Reports	✓	✓	\checkmark
Exploit Kit Identification	✓	✓	√
Zero-Day Indicators / Compromise Indicators	✓	✓	\checkmark
Prioritized Risk Levels	✓	✓	\checkmark
RSA Security Threat Blacklist		✓	\checkmark
APT Tagged Domains		✓	\checkmark
Suspicious Proxies		✓	\checkmark
Malicious Networks		✓	\checkmark
NetWitness Identity (AD Integration)		✓	\checkmark
Verisign® iDefense® 🚫			\checkmark





Summary: Intelligence Driven Security In Action

- Operationalized intelligence is far greater than detached intelligence
- Analysts need to understand what to look for and take advantage of what others have found
- Compare intelligence with historical data to see if indicators of compromise were found
- Apply in real-time to defend against future attacks





Taking A Closer Look

Malware Analysis





RSA Security Analytics Malware Analysis

An analytical workbench that utilizes multiple analytical methods to identification and analysis of malware-based attacks, including attacks not seen before.

SUMMARY OF EVENTS		Resubmit		Iministration		-basic-1 > 🙃 Ca	Tasks 📮 System anlig 🗸		88	0.4	RSA Security Anal
Scanned device Cencentrator 1 Ran at 2013/03/18.4:00PM Time Range 2013/03/18.11:06AM to 2013/03/18.2:00PM			La re	_		ompromise	Auding Hash				
Number of Events Network Sessions Files Processed PE F 110 110 100	Tes Processed Office Files Processed PDF Files Processee 60 40 20	d Files.AV Vendor 1 30		iodule All ibled High Co		Description	Search	Enable All	Enable Disable All	Disable	File Type
EVENT TIMECHART			0				emain: Community Does Not List Domain as C emain: Community Lists DNS Nameserver as I			- 1	ALL
			10				main: Community Lists Domain as Dangerou		0		ALL
400			12				omain: Community Lists Domain as Suspicious		0	- 2 2	ALL
300			12				main: Community Lists TLD (dest.tid) as Main			• •	ALL
200						Community - Do	omain: Community Lists WHOIS Registrar as H	aving			ALL
	Monday, Mar 18, 20:09		12	2	1	Community - Do	main: DNS TTL is Abnormally Low	_			ALL
590	19 Events	_		X		Community - Do	omain: Event alias host Resolves to IP Address	es in M		- 2	ALL
0 - 1958 - 2960 - 2967 - 2094	20.06 20.04 20.19 20.12	20-14	13	2		Community - Do	rmain: Event alias host Resolves to IP Address	es in M	0	- +	ALL
		10.14		X		Community - Do	omain: Event alias host Resolves to More than	One IP		- +	ALL
PIE CHART	PIE CHART		12			Community - Do	emain: Event alias host Resolves to a Valid Pve	Address -	0	4-1	ALL
				2		Community - Do	omain: Whois Date of Registration (alias.host)	indicat		- 4 I	ALL
192.168.1.5 192.168.1.4	Others		12	2		Community - File	e Hash: AntMirus (Primary Vendor) Flagged Fi	-			ALL
192.168.1.3	Safari		10	2		Community - File	e Hash: AntiWirus (Secondary Vendor) Flagged	File	۲	- e s	ALL
	Chrone		8			Community - Fil	e Hash: AntiVirus did not Rag File	—	o	- +	Windows PE
	148.1.1		12	2	8	Community - File	e Hash: Community Identifies Provided File as	Goed	0	— 🕹 -8	ALL
			12	2		Community - File	e Hash: Community Identifies Provided File as	Good		- ↓ -a	ALL
192.164.1.2	Finder		12	2		Community - File	e Hash: Community has assigned a Threat Le	rel Ass		- 4 I	ALL
176.198.1.4			12	2	Z.	Community - File	e Hash: File identified as Blacklisted (not trust	od) —		··· 10	ALL
			12			Community - File	e Hash: File identified as WhiteListed (trusted)			↓ -10	ALL
			10	2		Community: Ser	rvice Failure	_		- 4	ALL
EVENT HEATMAP			11 - 1	Page 1	of 101	▶ H O 2	5 2 Indicators of Compromise Per P	age	Displaying In	dicators of	Compromise 1 - 25 of

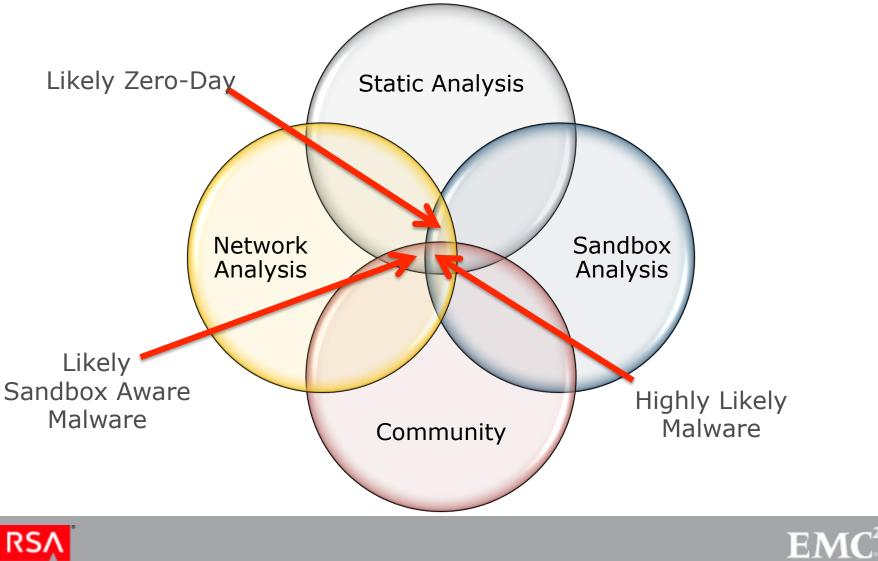
Malware Analysis

- The widest spectrum of malware-based attacks, including zeroday attacks
 - Gain insight into attacks missed by both traditional and modern approaches to malware protection
 - Consider all the network data and behavior to provide the full context of an attack
- Analyze attacks by utilizing a wide spectrum of investigation techniques
 - Combine sandboxing, community intelligence, file content and network behavior analysis
 - Automatically answer thousands of questions to help determine an attacker's intent, their potential targets and the level of threat they pose
- Increase the speed and accuracy of investigations
 - Replicate and automate the workflow of an advanced malware analyst
 - Save hours of work and ensure analysts focus on the most critical malware-related events



Malware Analysis

Multiple analytical methods in one tool



Replicate & Automate Advanced Analyst Workflow

NETWORK Ask Hundreds of Questions About the Originating and Related Network Sessions	 Recursive and Referring Session Analysis Examples: Country of Origin, Time of Day, Size of Content, Referring Site, TLD and Country Match, JavaScript / Obfuscation, PDF Executable, Alerts present, Streaming Analysis of the Content, intelligence indicators, etc 					
STATIC Inspection for Signs of Malicious Code	 Static file content malware analysis Size, Meta Tags, Cleaned, Packed, Obfuscated, etc 					
COMMUNITY Community-based review by intelligence and reputation partners	 Extensible list of SaaS intelligence and whitelist partners Virus checking-providers, internet-based intelligence, known good/bad 					
SANDBOX Local and cloud dynamic analysis	 Out-of-the-box integration with industry leading dynamic malware analysis sandbox On premise and cloud-based dynamic analysis modules 					



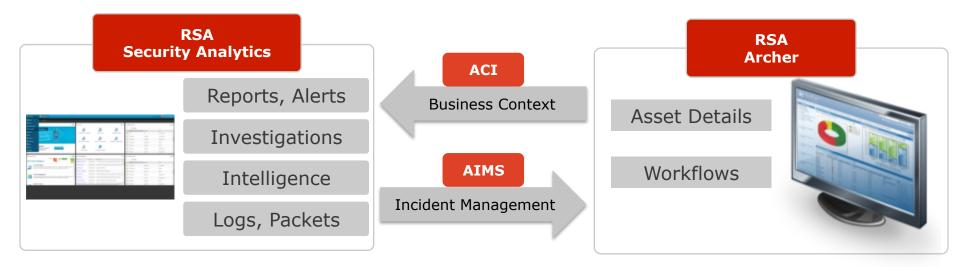
RSA Archer & DLP Integrations

Enabling Business Context and Advanced Incident Management for RSA Security Analytics





What is ACI and AIMS?



Asset Criticality Intelligence (ACI)

Business Context to Security Analysts to Prioritize Investigations

Advanced Incident Management for Security (AIMS)

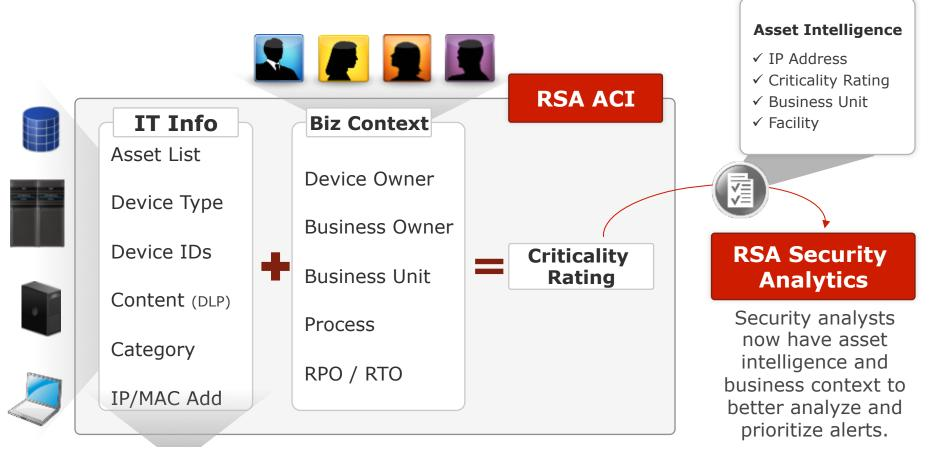
 Automate incident management workflow, effectively track progress and engage key business stakeholders



EMC²

Asset Criticality Intelligence

Overview



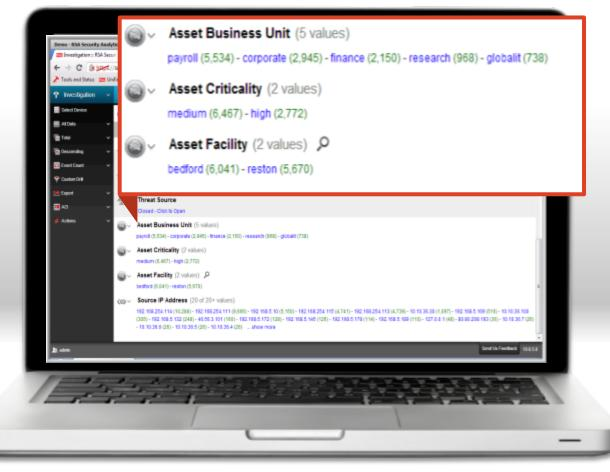
CMDBs, DLP scans, etc.



© Copyright 2012 EMC Corporation. All rights reserved.

65

Asset Criticality Intelligence in Security Analytics



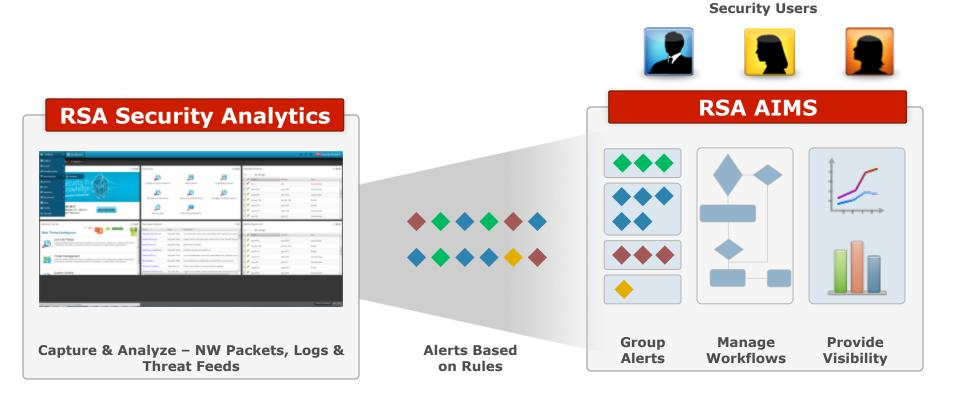
- Helps analyst better understand risk
- To prioritize investigation & response
- Asset criticality represented as metadata





RSA AIMS Overview

Advanced Incident Management for Security







Business &

Advanced Incident Management



- Offload response from security analyst
- Enhances management visibility
- Accelerates remediation
- Manage entire
 incident lifecycle





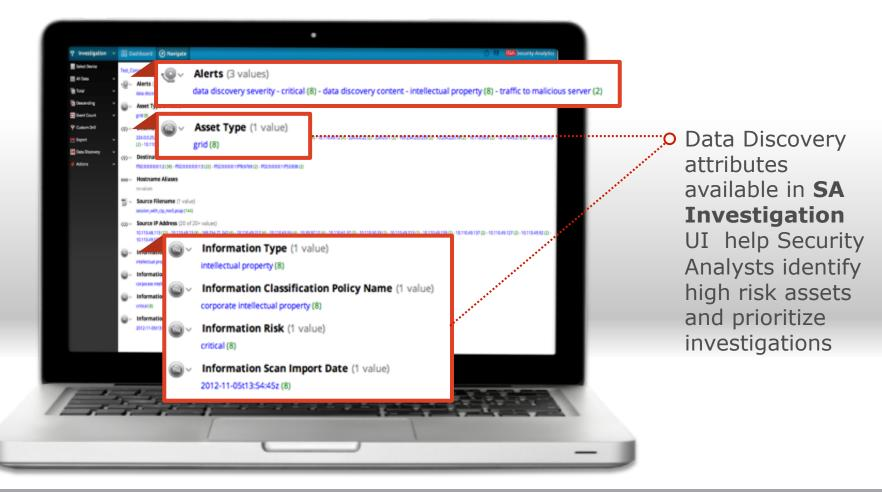
RSA Data Discovery for Security Analytics Discover sensitive data & improve investigations with DLP





EMC²

RSA Data Discovery for Security Analytics Investigative Interface







Endpoint Visibility

RSA Security Analytics and RSA ECAT





Introducing RSA ECAT

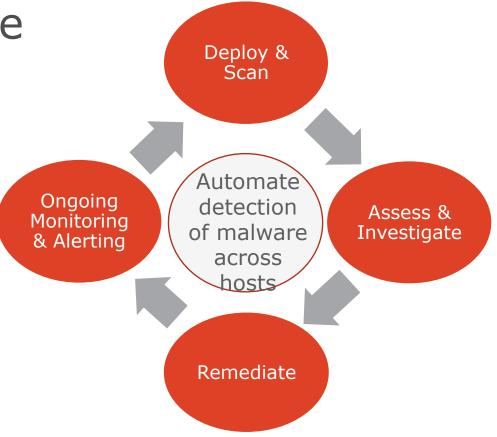
RSA ECAT

- ECAT= Enterprise Compromise Assessment Tool
- Detect, Analyze & Respond to advanced malware on endpoints
- Signature-less malware detection
- In-depth endpoint visibility
- Gain actionable intelligence for rapid breach detection
- Increase SOC/CIRC Efficiency

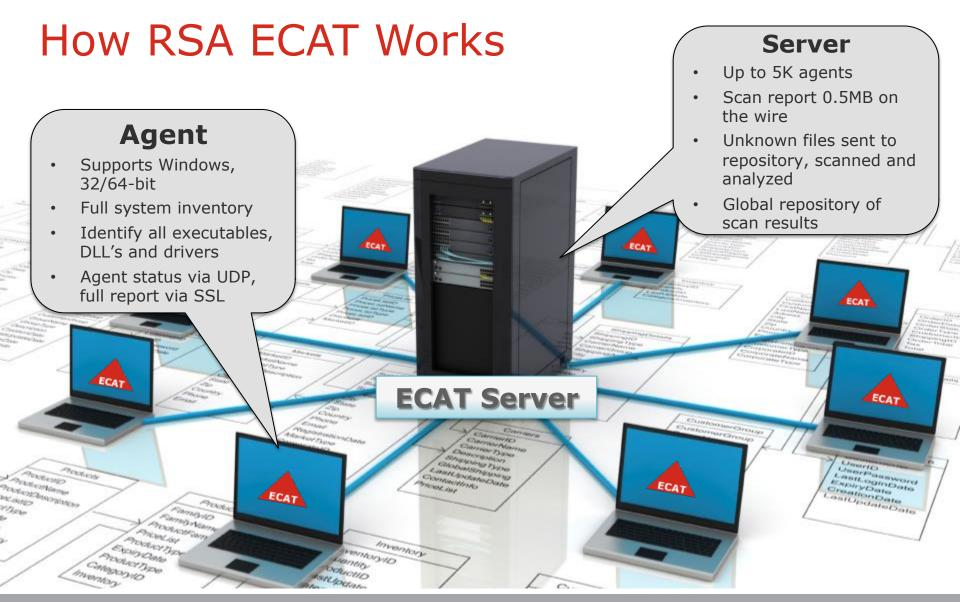


RSA ECAT: Use Cases

- Incident Response
- Assessments
- Monitoring



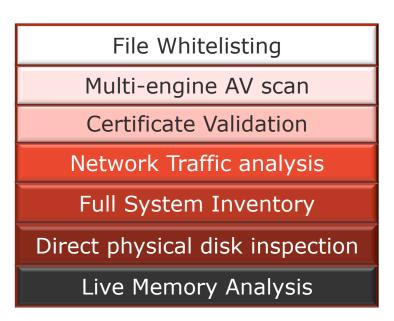








RSA ECAT Key Functionality & Benefits

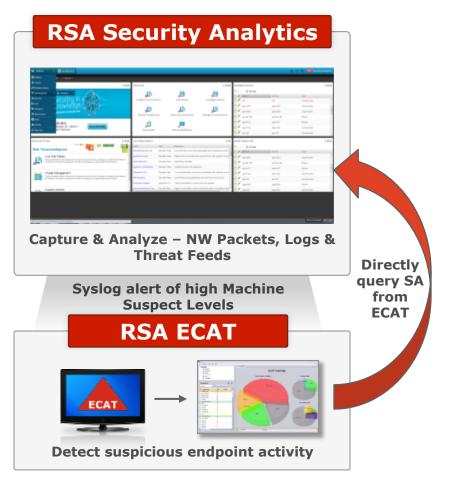


- X-ray view of what's happening on endpoints
- Identify behavior related to malware
- Highlight likely infections with Machine Suspect Level (MSL)
- Quickly triage results to gain actionable intelligence
- Find other infected machines & gauge scope of breach
- Forensic data gathering





Complete Endpoint & Network Visibility RSA ECAT & RSA Security Analytics



- Advanced threat detection on endpoints
- Complete network and endpoint visibility
- Faster investigations to shorten attacker dwell time





Incident Response

Deploy and Scan RSA Security Analytics RSA ECAT agent deployed to machine to conduct in-depth scan Seliges - tage 1 of 2 New Live Resources 0.0 Secondaria (HDRCH) to UP Name ALXIN: 2017 COMMENTS centres 010P Ltd IP Res 2 11 20 2 20 2 20 20 10 ECAT Alert about suspicious network traffic Beaconing, connection to known bad IP address, etc. **Assess & Investigate** Analyst assesses results in ECAT console to determine if the 3 machine is infected ECAT Summary 4 Remediation Reimage machine or use agent to clean

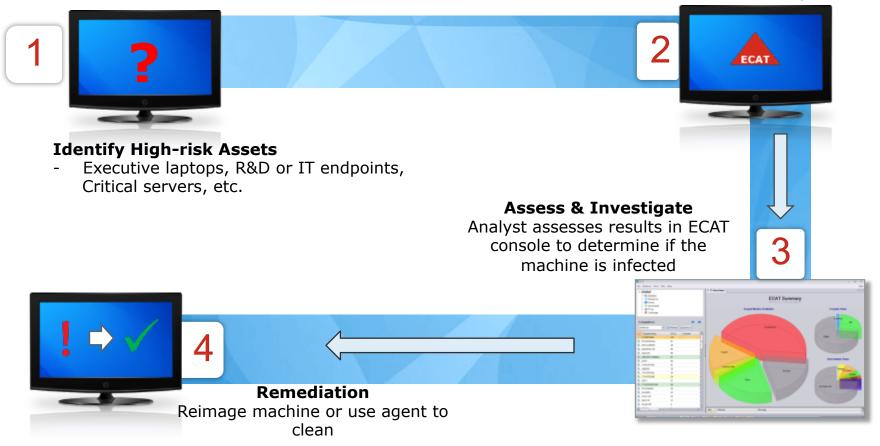




Proactive Assessments

Deploy and Scan

RSA ECAT agent deployed to machine to conduct in-depth scan







EMC²